
# Magic With the Monge Shuffle: An In-Depth Guide to a Remarkable Card Trick

Prepare to be captivated by the Monge Shuffle, a magical card trick that seamlessly blends mathematical principles and dexterous hand movements. This illusion has been mesmerizing audiences for centuries, and now you can uncover its secrets and learn how to perform it like a seasoned magician.



Magic with the Monge Shuffle by Martha Ward

<b>★ ★ ★ ★ 4</b> .8	out of 5
Language	: English
File size	: 4265 KB
Text-to-Speech	: Enabled
Screen Reader	: Supported
Enhanced typesetting	: Enabled
Print length	: 17 pages
Lending	: Enabled
Item Weight	: 9.2 ounces
Dimensions	: 5.47 x 0.67 x 8.31 inches



#### The History and Science Behind the Monge Shuffle

The Monge Shuffle, named after the French mathematician Gaspard Monge, is based on a mathematical concept known as the derangement of a permutation. A derangement is a permutation of a set of elements in which no element appears in its original position. For example, in a deck of 52 cards, there are 52! (52 factorial) possible permutations, but only 22,579,247 of them are derangements. The Monge Shuffle utilizes this mathematical principle to create an illusion where the magician appears to shuffle a deck of cards multiple times but ultimately restores it to its original order.

### Step-by-Step Guide to Performing the Monge Shuffle

#### Materials:

A standard deck of 52 playing cards

### Instructions:

- 1. **Initial Setup:** Start with the deck in its original order, with the Ace of Spades on top and the Two of Clubs on the bottom.
- 2. **First Shuffle:** Cut the deck approximately in half, ensuring that the top half is larger than the bottom half. Take the bottom half and place it on top of the top half, creating a new pile.
- 3. **Second Shuffle:** Cut the new pile again, this time making sure that the top half is smaller than the bottom half. Place the bottom half on top of the top half, creating another new pile.
- 4. Third Shuffle: Perform the same cut and stack procedure as in Step 3, ensuring that the top half is larger than the bottom half.
- 5. The Monge Shuffle: Execute a very specific series of cuts and stacks, known as the Monge Shuffle, that depend on the number of cards in the deck. For a standard 52-card deck, the Monge Shuffle consists of the following sequence:
- Cut at 31
- Cut at 17

- Cut at 10
- Cut at 6
- Cut at 4
- Cut at 3
- Cut at 2
- Cut at 1

• **Final Reveal:** After completing the Monge Shuffle, spread the cards face up on a table. They will be restored to their original order, with the Ace of Spades on top and the Two of Clubs on the bottom.

## **Tips for Success**

Mastering the Monge Shuffle requires practice and attention to detail. Here are some tips to enhance your performance:

- Keep the Cards Aligned: Ensure that the cards are perfectly aligned when you cut and stack them. This will prevent any inconsistencies that could ruin the illusion.
- Cut Accurately: Practice cutting the deck precisely at the specified number of cards. Inaccurate cuts can disrupt the mathematical sequence of the shuffle.
- Control the Top and Bottom Cards: Keep track of the top and bottom cards throughout the shuffle. This will help you maintain the deck's original order.
- Practice, Practice, Practice: The key to mastering the Monge Shuffle is repetition. Practice regularly to develop the necessary dexterity and

memorization skills.

#### Variations and Adaptations

The Monge Shuffle has inspired numerous variations and adaptations over the years. Some popular variations include:


- McLeod's Monge Shuffle: A simplified version that uses only three shuffles instead of the traditional six.
- Scarne's Monge Shuffle: A more challenging variation that involves shuffling the deck face down and memorizing the location of specific cards.
- Mental Monge Shuffle: A variant where the magician performs the shuffle entirely in their mind, without touching the cards.

The Monge Shuffle is a remarkable card trick that combines mathematical principles, skillful hand movements, and a touch of showmanship. By following the detailed instructions and practicing diligently, you can master this illusion and amaze your audience with an unforgettable performance. From casual gatherings to professional stage shows, the Monge Shuffle is a versatile trick that will leave a lasting impression on all who witness it.

#### **Recommended Resources:**


- Monge Shuffle Tutorial by Chris Ramsay
- The Monge Shuffle by Joshua Jay
- Monge Shuffle by Vanishing Inc. Magic

Magic with the Monge Shuffle by Martha Ward ★ ★ ★ ★ ★ 4.8 out of 5




Language	: English
File size	: 4265 KB
Text-to-Speech	: Enabled
Screen Reader	: Supported
Enhanced typesetting	: Enabled
Print length	: 17 pages
Lending	: Enabled
Item Weight	: 9.2 ounces
Dimensions	: 5.47 x 0.67 x 8.31 inches





# Stories of War from the Women Reporters Who Covered Vietnam

The Vietnam War was one of the most significant events of the 20th century. It was a complex and controversial conflict that had a profound impact on both the United States...



# The Hero and Saint of Islam: A Perennial Philosophy

Ali ibn Abi Talib, the fourth caliph of Islam, is a figure of great significance in the Muslim world. He is revered as a hero and a saint, and his...